Summary	of Financial	Results

	Estimates	Forecast	In-Year Change		
			\$	%	
Revenue	<u>-</u>				
Operating Grants	32,647,224	32,578,357	(68,867)	(0.2%)	
Capital Grants	9,717,073	10,041,754	324,681	3.3%	
Other	7,025,567	8,651,451	1,625,884	23.1%	
Total Revenue	49,389,864	51,271,562	1,881,698	3.8%	
Expenditures					
Classroom	30,158,448	31,434,474	1,276,026	4.2%	
Other Operating	3,671,553	3,886,559	215, -%002 Tc -11T215, -%0		

Estimates	Forecast		
		#	%
306.00	295.00	(11.00)	(3.6%)
353.00	342.00	(11.00)	(3.1%)
53.00	41.00	(12.00)	(22.6%)
712.00	678.00	(34.00)	(4.8%)
519.50	515.50	(4.00)	(0.8%)
	306.00 353.00 53.00 712.00	306.00 295.00 353.00 342.00 53.00 41.00 712.00 678.00	# 306.00 295.00 (11.00) 353.00 342.00 (11.00) 53.00 41.00 (12.00) 712.00 678.00 (34.00)

Summary of Staffing				
FTE	Estimates	Forecast		
Classroom		_	#	%
Teachers	135.50	135.75	0.25	0.29
Non-Teachers	132.30	156.10	23.80	18.09
Total Classroom	267.80	291.90	24.10	9.0%
Non-Classroom	78.20	78.70	0.50	0.69
Total	346.00	370.60	24.60	7.19

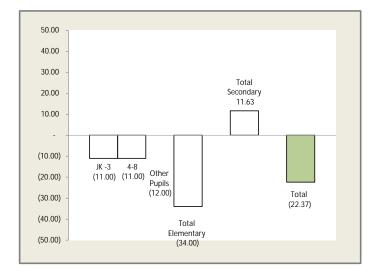
## 8

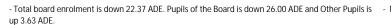
- Capital grants are up due to the increase in our amortization estimate of deferred capital contributions.
- Other Revenue is up due to an small increase in "Other Pupils" enrolment and an increase in Jordan's Principle funding.

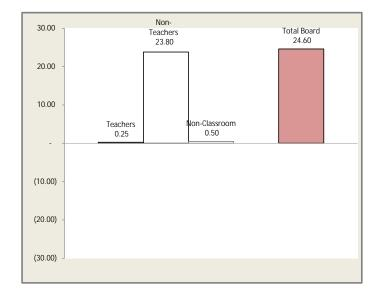
a G the Early occurrence also of the continuous food of the food of the continuous food of

change in amortization estimates impacts the instructional expenses.

AOthier lopesations experime large according according according to the according to the according according to the acco







- Teachers up due to the addition of a 0.25 addition to the Elementary Teaching panel.
- Non-teachers is up due to 23.5 FTE in Education Assistants, 0.8 FTE additions to the Special Education
  portfolio and a 0.5 FTE increase in Grad Coaches. There is also a 1.0 FTE reduction in the information
  technology portfolio.
- Non-classroom is up due to a 0.5 FTE temporary increase to the Senior Admin portfolio.

- For compliance purposes, we are projecting a surplus of \$132,296
- Retirement payments are being funded from our current grants.
- Bill 124 and collective agreement retro payment have been excluded.